
SESAMO



ACCESSORIES

MOVEMENT ARMS







COMPLEMENTARY ACCESSORIES

Basic logic selector









STANDARD

TRIGGER DEVICES

Safety infrared sensor







Access Control



SESAMO SRL is certified by TÜV





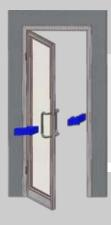


Strada Gabannone, 8/10 • 15030 Terruggia (AL) ITALY Phone: +39 0142 403 223 • Fax: +39 0142 403 256 infoldsesamo.eu • www.sesamo.eu




INGRESSI AUTOMATICI AUTOMATIC ENTRANCES

PRODUCT RANGE



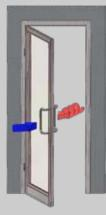
PROSWING M

Opening and closing by motor. For any kind of entrance, powerful and flexible, power batteries kit as option.



PROSWING S

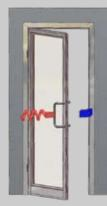
Opening by motor, closing by spring. Universal, mostly when the door has to close in case of power failure. In this case, the automatism works as a mechanical door closer.



PROSWING R

Opening by spring, closing by motor.

Invers, it opens without power supply by spring, for ventilation and smoke clearance. This model can be used also in emergency exits.



PROSWING F

Automatism with integrated system that closes in case of fire/smoke alarm. Anywhere an automatic barrier for fire and smoke is required, approvals for country specific directives and regulations must be followed.

SESAMO

AUTOMATIC **SWING DOOR OPERATOR**



PROSWING, automatism for continuous and intensive service, power combined with compact design. Suitable to operate heavy and large doors, easy installation and operating.

- Heavy duty.
- "Low energy" mode.
- Reduced speed and accelerations for environments used by people with limited and slow reaction capabilities, according to specific regulations and directives.
- PUSH&G0 mode.
- Optional opening with remote control.
- Compatible with different opening, safety and security devices.
- Switch ON/OFF, head fitted.
- Logic switch standard 3 status, head fitted.
- Easy and intuitive parameters adjustment with double display on control board.

SESAMO

SESAMO





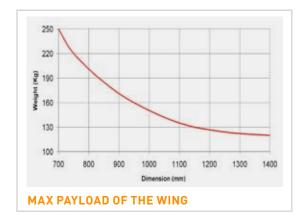
664

TECHNICAL SPECIFICATIONS

- POWER SUPPLY 230 Vac 50HZ
- **NOMINAL POWER 85 W**
- POWER EXTERNAL DEVICES 12Vdc 12W max
- **EMERGENCY BATTERIES** 2x12 V 1.3 Ah (optional only for PROSWING M)
- PARAMETERS ADJUSTMENT With double display with push buttons on control board, Dip-Switches or PC Interface

OPENING MAX. ANGLE 110°

MAX PAYLOAD 250 Kg (see chart above)



WING DIMENSIONS from 700 mm to 1400 mm **OPERATING TEMPERATURE** -10°C a +50°C WEIGHT ≈ 12 kg DIMENSIONS 664 x 130 x 86 mm

SERVICE Continuous

ELECTRIC LOCK POWER 12/24 Vdc - 15W max **SPRING TENSION** EN4÷EN6

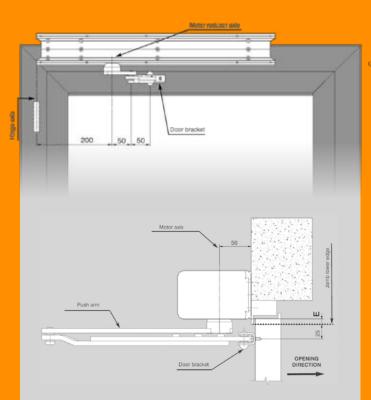
Arm system:

. 94

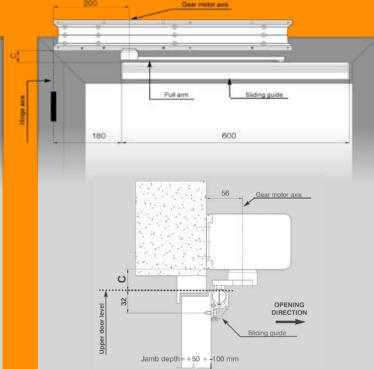
- ARTICULATED PUSHING ARM
- RIGID PULLING ARM

ARTICULATED PUSHING ARM

RIGID PULLING ARM



Arm extensions	Value E
L = 30 mm (standard)	8
L = 50 mm	28
L = 70 mm	48
L = 90 mm	68



Arm extensions	Value C
L = 30 mm (standard)	35
L = 50 mm	55
L = 70 mm	75
L = 90 mm	95

- Working with different models of electric lock / magnet.
- Cover in anodized aluminium, available on request RAL finishing or INOX.
- Synchronized double door operators.
- Optional connection to BMS (Building Management System).
- High torque value.
- Force adjustment in the closing direction to suit various lock types.
- Parameters adjustments for opening and closing in different environmental conditions, wind or pressurized rooms.
- Configuration on control board for 2 input and 2 output auxiliary signals.

Development, testing and production of **PROSWING**, as for all SESAMO products, according international standards ISO 9001.